FINAL RESULT SHEET

[See Rule 56C(2)(C)]

ELECTION TO THE HOUSE OF THE PEOPLE FROM THE 8.VELLORE PARLIAMENTARY CONSTITUENCY - 2019 PART - I

Total No. of Electors in the Assembly Segment :

224863

UP TO ROUND - I

	No & Na	ame of t	he Asse	mbly S	egment	:	48.Amb	our				,				No.of vali	id votes o	cast infavo	our of								MAN.							
	Polling Station No	D.M. KATHIR ANAND	A.C. SHANMUGAM	G.S. GANESAN YADAV	BISHOP GODFREY NOBLE	V. SEKAR	S. DIVYA	DEEPALAKSHMI	R. NARESH KUMAR	MOHANAM	A. VIJAY POUL RAJA	AGNI SRIRAMACHANDRAN	ARUMUGAM .P	K. KATHIRAVAN	M. KATHIRAVAN	E. KARUNANITHI	S. SHANMUGAM	K. SUGUMAR	P. CHELLAPANDIAN	V. SELVARAJ	T. DAVID	S. TAMIL SELVAN	A. NOORMUHAMAD	DR.K. PADMARAJAN	M.BALARAMAN	MURALI	P. RAASHID AHMED	M.R. VENKATESAN	X.S.L	Total No.of valid votes	No.of rejected votes	Y VOLUME 2	Lotal Total	No.of Tendered votes
1	1	272	236	1	0	0	0	12	0	0	0	0	1	. 1	1	3	4	5	4	0	0	0	1	0	0	0	0	0	0	617		3	620	
2	2	349	243	1	1	0	1	14	1	0	0	0		0	1	0	2	2 3	1	0	0	0	0	0	0	0	0	0	0	738		2	740	
3	3	282	436	3	0	C	0	9	0	0	0	0) (1	0	1	. (2	3	0	0	0		1	0	0	0	0	0	774	0	4	778	0
4	4	444	288	3	0	(0	23	0	0	1	. 1	L (0	0	0) (5 5	2	. 0	0			1		0	0	4	1	420	0	4	424	0
5	5	170	216	1	0	(0	C	0	0	2	2 4	1 (0	1	4	1 6	5 9	2					0		0	1	1	3	611	0	6	617	0
6	6	226	362	. 3	0) 1		0	0	0	1	1	0	1			1 4				1	1 0	0	(0	0	0	0	737	0	4	741	0
7	7	341	359	2	. C		2	2 23	3 (0	1	1	1	0 0				2 2						0	(0	1	. 1	0	522	0	2	524	0
8	8	238	263	1			0 1	1 6	6 (C			1	0 0			2	2	3 5	5 () (0 0	0	(1	0	0	0	811	0	1	812	0
9	9	358	418	2	2 (0 . (1	0 0			1	2	5 2	2	1	1 (0 0	0 0) 1	C	1	3	845	0	6	851	0
10	10	416	389	. 2	2 ()	1 1	1 13			1 2		0	0 2			1	0 10	0	6	1 (0	0 () (0 0	(0	0	706	0	5	711	0
11	11	285				1	0 0	2:			<u> </u>		0	0			0	1	1	1	0	0	0 () (0 0	(0	2	436	0	3	439	0
12	12	168			0 (0	0 0	3:				0	0	1	1	1	1	1	4	4	1	0	0 () (0 0	(0	1	587	0	4	591	0
13		242			0	1	0	1 2	3		0	0	0	0	0	1	1	2	2	4	0	1	0			0 1	. (0	0	515	0	3	518	0
14	14 Total	203 3994			9 :	0	1	7 21		3	1	7 1		2	5 1	1 1	8 3	2 5	6 4	0	5	2	1 :	2	1	0 3		2 7	11	8861	1 0	49	8910	0

Kron /

Returning Officer, 8.Vellore Parliamentary Constituency and District Collector, Vellore-9

Counting Observer, 48.Ambur Assembly Segment

90/8/19

Assistant Returning Officer, 48.Ambur Assembly Segment

(Michoungenica)

FINAL RESULT SHEET

[See Rule 56C(2)(C)]

ELECTION TO THE HOUSE OF THE PEOPLE FROM THE 8.VELLORE PARLIAMENTARY CONSTITUENCY - 2019 PART - I

Total No. of Electors in the Assembly Segment:

224863

No & Name of the Assembly Segment: 48.Ambur

UP TO ROUND - 2

INO & IN	ame of t	the Asse	embly 5	egment	:	48.Amk	our								No.of va	lid votes	cast infav	our of												UPT	O ROI	UND - 2
Polling Station No	D.M. KATHIR ANAND	A.C. SHANMUGAM	G.S. GANESAN YADAV	BISHOP GODFREY NOBLE	V. SEKAR	S. DIVYA	DEEPALAKSHMI	R. NARESH KUMAR	MOHANAM	A. VIJAY POUL RAJA	AGNI SRIRAMACHANDRAN	ARUMUGAM .P	K. KATHIRAVAN	M. KATHIRAVAN	E. KARUNANITHI	S. SHANMUGAM	K. SUGUMAR	P. CHELLAPANDIAN	V. SELVARAJ	T. DAVID	S. TAMIL SELVAN	A. NOORMUHAMAD	DR.K. PADMARAJAN	M.BALARAMAN	MURALI	P. RAASHID AHMED	M.R. VENKATESAN	J.S.K	Total No.of valid votes	No.of rejected votes	NOTA	Total
15	355	246	2	0	0	0	13	0	0	0	1	0	0	2	. 1	3	3	2	0	0	0	0	2	0	0	0	0	0	630	0	2	632
16	267	286	2	1	0	0	26	1	1	0	0	0	0	1	0	3	1	1	0	0	0	0	0	0	1	0	0	1	592	0	7	599
17	292	518	5	0	0	0	20	0	0	0	. 0	0	1	1	2	. 3	6	. 3	0	. 0	0	0	0	0	0	0	0	1	852	0	5	857
18	409	308	5	0	0	0	12	1	0	2	1	.3	0	0	0	2	4	4	0	0	0	1	0	0	0	1	0	0	753	0	7	760
19	507	349	2	2	0	0	20	0	0	1	4	0	0	4	2	8	11	1	2	0	0	0	0	0	1	2	0	1	917	0	11	928
20	125	180	1	0	0	0	8	0	0	0	0	0	0	0	1	2	0	0	0	0	0	0	1	0	0	0	0	0	318	0	2	320
21	366	480	2	1	0	0	25	0	1	0	0	0	0	1	1	0	13	11	0	0	0	0	0	0	0	0	0	. 1	902	0	8	910
22	349	478	1	0	0	1	10	0	0	0	0	0	1	0	0	0	2	2	0	1	0	0	0	0	0	0	0	0	845	0	6	851
23	272	356	1	0	0	0	12	0	0	0	0	1	0	0	0	0	6	3	0	0	0	1	0	0	0	0	0	1	653	0	5	658
24	274	509	3	0	0	0	12	0	0	. 0	0	0	0	0	2	2	3	2	0	0	0	0	0	0	0	0	0	0	807	0	6	813
25	271	395	1	1	0	0	18	0	0	0	2	0	0	0	2	0	3	3	- 3	0	0	1	0	0	1	0	0	0	701	0	8	709
26	256	367	0	0	0	.0	13	. 2	0	0	0	0	0	0	0	1	3	2	2	1	0	. 0	0	0	0	0	0	0	647	0	4	651
27	347	483	2	0	0	0	7	0	0	1	2	0	0	0	2	1	5	3	2	0	0	0	0	0	0	1	0	1	857	0	10	867
.28	429	523	3	0	0	0	17	1	0	2	0	0	0	1	4	. 1	4	4	1	0	2	0	0	1	0	0	0	0	993	0	3	996
Total	4519	5478	30	5	0	1	213	5	2	6	10	4	2	10	17	26	64	41	10	2	2	3	3	1	3	4	0	6	10467	0	84	10551
Up to revious Round	3994	4406	19	3	2	7	211	3	1	7	10	2	5	11	18	32	56	40	5	2	1	2	1	0	3	2	7	11	8861	0	49	8910
and Total	8513	9884	49	8	2	8	424	8	3	13	20	6	7	21	35	58	120	81	15	4	3	5	4	1	6	6	7	17	19328	0	133	19461



Returning Officer, 8.Vellore Parliamentary Constituency and District Collector, Vellore-9

FINAL RESULT SHEET

[See Rule 56C(2)(C)]

ELECTION TO THE HOUSE OF THE PEOPLE FROM THE 8.VELLORE PARLIAMENTARY CONSTITUENCY - 2019 PART - I

Total No. of Electors in the Assembly Segment:

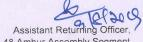
224863

No & Name of the Assembly Segment: 48.Ambur

heekad

UP TO ROUND - 3

No	& Na	me of th	ne Asse	mbly Se	gment	:	48.Amb	our								No.of val	d votes c	ast infavo	our of										1.0					
SI. Sta	ulling ation No	D.M. KATHIR ANAND	A.C. SHANMUGAM	G.S. GANESAN YADAV	'BISHOP GODFREY NOBLE	V. SEKAR	S. DIVYA	DEEPALAKSHMI	R. NARESH KUMAR	MOHANAM	A. VIJAY POUL RAJA	AGNI SRIRAMACHANDRAN	ARUMUGAM .P	K. KATHIRAVAN	M. KATHIRAVAN	E. KARUNANITHI	S. SHANMUGAM	K. SUGUMAR	P. CHELLAPANDIAN	V. SELVARAJ	T. DAVID	S. TAMIL SELVAN	A. NOORMUHAMAD	DR.K. PADMARAJAN	M.BALARAMAN	MURALI	P. RAASHID AHMED	M.R. VENKATESAN	J.S.K	Total No.of valid votes	No.of rejected votes	NOTA	Total	No.of Tendered votes
1 2	29	291	262	0	0	C	1	6	3	0	0	1	0	0	1	1	1	1	3	0	1	0	0	0	0	0	0	. 0	0	572	0	4	576	
2 3	30	424	460	4	0	C	2	33	1	0	0	0	0	1	1	1	3	0	0	1	0	0	0	0	0	0	0	0	0	931	0	5	936	
3 3	31	249	226	0	0	C	0	3	0	0	0	0	1	0	0	0	0	5	1	1	0	0	0	. 0	0	0	0	0	0	486	0	2	488	
4 3	32	443	453	2	0	C	2	33	0	0	0	1	0	0	1	2	3	2	3	0	0	0	1	0	0	0	0	0	1	947	0	1	948	
5 3	33	269	388	2	1	C	1	48	2	0	0	0	0	0	0	1	0	5	2	0	0	0	0	0	0	0	0	2	2	723	0	2	725	
6 3	34	214	190	2	0	(1	9	1	0	0	2	1	0	0	0	0	4	2	0	0	0	0	, 0	0	0	1	0	1	428	0	7	435	
7 3	35	313	292	4	1	(0	20	0	0	1	1	. 1	0	1	0	5	2	2	0	0	0	0	0	0	0	0	0	0	643	0	9		-
8 3	36	225	294	0	0	(0	15	0	0	0	C	C	0	0	0	0	0	2	0	0	0	0	0	0	0	0	0	0	536	0	8	544	
9 :	37	256	273	1	0	() 1	13	1	0	0	C	0	0 0	0	1	2	3	1	0	0	0	0	0	0	0	0	0	0	552	0	3		
10	38	154	234	2	0	(2	23	0	. 0	0	C		0	2	1	1	1	1	1	0	0	. 0	1	0	0	0	0	0	423		5	428 579	
11 :	39	283	240	1	1	(0	34	0	0	0	C) () 1	. 2	0	1	4	0	0	1	1	0	0		0	1	2	1	573 472		0		-
12	40	166	284	1	0	(0 0	13	0	0	1) 1	1 1	1	1	0	0	2	0	0	0	0	0		0	0	0	1	498		2		-
13	41	223	261	2	0	(0 0	4	0	0	1	. 1		0 (0	1	2	2	1	0	0	0	0	0		0	0	0	2	745		2		
	42	281	428		0		0 0	10		0	0			0 0		11	20	37	21	1	2	1	1	0	0	0	2	4	8	8529		58		
Up to previo	to ous	3791 8513	9884				2 8			3	13	20) 6	4 3 6 7								3	5	4		6	6		17	19328			19461	
Grand		12304	14169	71	11		2 18	696	16	3	16	26	10	10	31	46	78	157	102	19	6	4	6	5	1	6	8	11	25	27857	0	191	28048	



Returning Officer, 8.Vellore Parliamentary Constituency and District Collector, Vellore-9

FINAL RESULT SHEET

[See Rule 56C(2)(C)]

ELECTION TO THE HOUSE OF THE PEOPLE FROM THE 8.VELLORE PARLIAMENTARY CONSTITUENCY - 2019 PART - I

Total No. of Electors in the Assembly Segment:

224863

No & Name of the Assembly Segment:

48.Ambur

LIP TO ROLIND - 4

					gment		40.AIII								4	No.of val	id votes o	cast infav	our of												UPI	O ROI	UND - 4	•
SI. Pol Sta No N	tion	D.M. KATHIR ANAND	A.C. SHANMUGAM	G.S. GANESAN YADAV	BISHOP GODFREY NOBLE	V. SEKAR	S. DIVYA	DEEPALAKSHMI	R. NARESH KUMAR	MOHANAM	A. VIJAY POUL RAJA	AGNI SRIRAMACHANDRAN	ARUMUGAM .P	K. KATHIRAVAN	M. KATHIRAVAN	E. KARUNANITHI	S. SHANMUGAM	K. SUGUMAR	P. CHELLAPANDIAN	V. SELVARAJ	T. DAVID	S. TAMIL SELVAN	A. NOORMUHAMAD	DR.K. PADMARAJAN	M.BALARAMAN	MURALI	P. RAASHID AHMED	M.R. VENKATESAN	J.S.K	Total No.of valid votes	No of rejected votes	NOTA	Total	No.of Tendered votes
1 4	3	264	321	2	0	0	0	25	3	0	1	0	0	0	1	0	3	1	1	0	0	0	0	0	0	0	0	0	0	622	0	4	626	0
2 4	4	266	272	0	0	0	0	23	0	0	0	0	1	1	1	3	3	1	1	0	0	0	1	0	0	0	0	0	1	574	0	3	577	0
3 4	5	262	350	1	0	0	0	31	0	0	1	0	0	1	0	1	1	1	0	0	0	0	0	0	0	0	0	0	1	650	0	5	655	0
4 4	6	285	443	0	0	1	1	23	2	0	0	0	0	0	0	0	1	. 1	1	0	0	0	0	0	0	0	0	0	1	759	0	3	762	0
5 4	7	436	408	0	1	1	0	20	0	0	0	1	0	0	0	0	2	8	3	3	0	0	1	0	0	0	1	0	0	885	0	6	891	0
6 4	8	226	294	2	0	1	0	17	2	0	1	1	0	1	0	0	1	1	2	0	1	0	. 0	0	0	0	0	1	1	552	0	2	554	0
7 4	9	168	282	0	0	1	0	5	î	0	0	1	0	1	0	1	1	2	0	0	0	0	0	0	0	0	0	0	0	463	0	1	464	0
8 50	0	326	500	4	0	1	1	39	1	0	0	2	1	0	1	1	0	1	2	1	1	0	0	0	0	0	0	2	0	884	0	3	887	0
9 5	1	175	458	0	1	0	0	6	0	0	0	1	0	0	0	0	0	0	2	1	. 0	0	0	0	0	0	0	0	0	644	0	3	647	0
10 52	2	201	380	0	0	0	0	7	1	0	0	0	0	0	0	0	1	0	0	0	0	0	0	0	0	0	0	1	0	591	0	4	595	0
11 53	3	228	352	0	0	0	0	4	0	0	2	1	0	1	0	1	1	* 2	7	3	0	0	0	0	0	0	1	0	0	603	0	4	607	0
12 54	4	330	415	1	0	2	1	27	1	0	0	2	0	0	2	1	6	5	0	1	0	0	0	0	0	1	3	1	0	799	0	3	802	0
13 55	5	216	377	2	0	0	, 0	24	0	0	0	0	1	0	0	0	0	2	1	0	0	0	0	0	0	0	0	0	1	624	0	0	624	0
14 56	6	182	312	0	0	0	0	38	0	0	0	0	0	0	0	0	0	0	2	0	0	0	0	0	0	0	0	0	0	534	0	5	539	0
Total		3565	5164	12	2	7	3	289	11	0	5	9	3	5	5	8	20	25	22	9	2	0	2	0	0	1	5	5	5	9184	0	46	9230	0
Up to previou Round	ıs	12304	14169	71	11	2	18	696	16	3	16	26	10	10	31	46	78	157	102	19	6	4	6	5	1	6	8	11	25	27857	0	191	28048	0
Grand To	otal	15869	19333	83	13	9	21	985	27	3	21	35	13	15	36	54	98	182	124	28	8	4	8	5	1	7	13	16	30	37041	0	237	37278	0



Returning Officer,

8 Vellore Parliamentary Constituency and
District Collector, Vellore-9

Counting Observer, 48.Ambur Assembly Segment Odina.

FINAL RESULT SHEET

[See Rule 56C(2)(C)]

ELECTION TO THE HOUSE OF THE PEOPLE FROM THE 8.VELLORE PARLIAMENTARY CONSTITUENCY - 2019

PART - I

Total No. of Electors in the Assembly Segment:

224863

UP TO ROUND - 5

-	No & Na	me of th	ne Asser	mbly Se	egment		48.Amb	our				_		_		No.of val	id votes c	ast infavo	our of		_												UND -
NI.	Polling Station No	D.M. KATHIR ANAND	A.C. SHANMUGAM	G.S. GANESAN YADAV	BISHOP GODFREY NOBLE	V. SEKAR	S, DIVYA	DEEPALAKSHMI	R. NARESH KUMAR	MOHANAM	A. VIJAY POUL RAJA	AGNI SRIRAMACHANDRAN	ARUMUGAM P	K. KATHIRAVAN	M. KATHIRAVAN	E. KARUNANITHI	S. SHANMUGAM	K. SUGUMAR	P. CHELLAPANDIAN	V. SELVARAJ	T DAVID	S. TAMIL SELVAN	A. NOORMUHAMAD	DR.K. PADMARAJAN	M.BALARAMAN	MURALI	P. RAASHID AHMED	M.R. VENKATESAN	J.S.K	Total No.of valid votes	No.of rejected votes	NOTA	Total
1	57	281	553	1	0	0	0	25	0	0	0	1	0	0	0	4	3	1	2	0	0	0	0	0	0	0	0	0	0	871	0	7	878
2	58	270	186	1	0	1	0	1	0	0	0	2	0	0	0	0	0	5	0	0	0	0	0	0	0	0	0	0	0	466	0	2	468
3	59	199	368	4	0	0	0	9	0	0	0	0	1	0	0	1	0.	2	2	1	0	1	0	0	0	0	0	0	0	588	0	2	590
81	60	212	318	0	0	0	0	23	1	0	0	0	0	0	0	_ 2	0	1	0	1	0	0	0	0	0	0	0	0	0	558	0	3	561
1	61	278	335	3	0	0	1	4	2	0	0	0	0	1	0	2	2	1	2	Ö	0	0	0	0	0	- 0	- 0	0	0	631	0	3	634
Ī	62	391	358	1	0	0	1	38	2	* 0	3	1	0	0	0	3	2	2	2	0	0	0	0	0	1	0	0	0	0	805	0	2	807
	63	237	340	1	0	0	1	15	.0	0	1	1	0	0	1	0	2	2	1	0	0	0	0	0	0	0	0	0	0	602	0	4	606
	64	234	386	1	0	0	0	16	1	0	0	0	1	0	0	0	2	1	1	0	. 1	0	0	- 0	0	0	0	0	0	644	0	10	654
	65	283	183	0	0	0	0	26	1	0	0	0	6	0	0	0	1	0	1	1	0	0	0	0	0	0	0	0	0	496	0	3	499
0	66	392	373	0	/0	0	0	29	0	0	0	0	0	0	0	1	2	2	2	0	0	0	1	0	0	0	2	0	1	805		1	806
1	67	417	387	1	1	0	1	30	3	0	0	1	(0	0	0	4	0	1	1	0	0	0	0	0	0	0	0	0	847		9	856
2	68	355	427	2	0	0	1	32	2	0	0	1	C	0	0	1	0	2	0	0	2	1	0	1	0	0	0	0	1	828		3	831
3	69	250	507	2	1	1	1	27	0	0	0	0	C	0	1	0	1	0	0	0	0	.0	0	0	0	0	0	0	0	791		3	794
4	70	331	297	.0	0	0	0	39	0	0	0	0	1	1	1	3	3	3	0		0	1	0	0	0	0	0	0	0	682		10 62	
pr	Total Up to revious Round	4130 15869					21	314 985				35	13			17 54			-		8	270	8	5	1	7	13		30	9614 37041			37278
	nd Total	19999	24351	100	15	11	27	1299	39	3	25	42	16	17	39	71	120	204	138	34	11	7	9	6	2	7	15	16	32	46655	0	299	46954





FINAL RESULT SHEET [See Rule 56C(2)(C)]

ELECTION TO THE HOUSE OF THE PEOPLE FROM THE 8.VELLORE PARLIAMENTARY CONSTITUENCY - 2019

PART - I

Total No. of Electors in the Assembly Segment:

224863

No & Name of the Assembly Segment: 48.Ambur

LIP TO ROLLND - 6

					egment											No.of val	id votes	cast infav	our of								3					- 110	UND - 6
SI. No	Polling Station No	D.M. KATHIR ANAND	A.C. SHANMUGAM	G.S. GANESAN YADAV	BISHOP GODFREY NOBLE	V. SEKAR	S, DIVYA	DEEPALAKSHMI	R. NARESH KUMAR	MOHANAM	A. VIJAY POUL RAJA	AGNI SRIRAMACHANDRAN	ARUMUGAM .P	K. KATHIRAVAN	M. KATHIRAVAN	E. KARUNANITHI	S. SHANMUGAM	K. SUGUMAR	P. CHELLAPANDIAN	V. SELVARAJ	T. DAVID	S. TAMIL SELVAN	A. NOORMUHAMAD	DR.K. PADMARAJAN	M.BALARAMAN	MURALI	P. RAASHID AHMED	M.R. VENKATESAN	J.S.K	Total No.of valid votes	No.of rejected votes	NOTA	Total
1	71	202	238	0	1	0	0	28	0	0	o	- 0	0	0	0	0	1	3	1	1	0	0	0	0	0	0	0	0	0	475	0	2	477
2	72	155	232	0	0	0	1	30	0	0	0	0	0	0	0	1	0	1	O	0	0	- 0	0	0	0	0	0	1	0	421	0	4	425
3	73	239	299	2	0	0	0	19	0	0	0	1	0	0	0	0	2	4	1	1	0	0	0	0	0	0	0	0	1	569	0	10	579
4	74	200	282	2	0	1	1	12	0	0	1	0	1	0	0	2	4	9	3	2	0	1	1	0	1	0	0	1	1	525	0	8	533
5	75	242	378	5	0	0	1	25	0	0	1	0	0	1	2	2	2	0	2	0	0	0	o	0	0	0	0	0	0	661	0	4	665
6	76	279	459	2	0	0	0	4	0	0	0	0	1	0	0	2	2	7	3	1	1	0	0	0	1	1	1	0	0	764	0	3	767
7	77	377	470	1	0	1	0	28	0	0	1	1	o	.0	1	1	2	8	7	0	0	1	0	0	0	0	0	0	0	899	0	5	904
8	78	302	442	5	0	0	0	32	0	0	, 0	0	0	0	0	2	2	2	2	0	0	0	0	0	О	0	1	0	0	790	0	3	793
9	79	261	332	0	1	0	1	23	i	0	0	0	1	0	0	1	1	5	1	0	0	0	0	0	0	0	0	0	1	629	0	7	636
10	80	192	390	1	0	0	0	14	0	0	0	o	0	0	0	0	1	0	0	0	0	0	О	0	0	0	0	. 0	0	598	0	1	599
11	81	164	365	1	1	0	0	3	0	0	2	0	0	o	0	0	1	2	2	1	1	0	0	0	0	0	0	0	0	543	0	3	546
12	82	125	389	1	0	0	0	2	0	О	0	0	0	0	0	0	0	3	5	1	0	0	- 0	0	0	0	0	0	0	526	0	1	527
13	83	268	392	0	0	0	0	20	0	0	0	0	0	0	0	0	0	3	2	0	0	0	0	0	1	0	0	0	0	686	0	5	691
14	84	398	179	0	o	0	0	33	1	0	0	0	0	0	0	2	3	5	- 0	0	0	0	0	0	0	0	2	0	0	623	0	0	623
-	otal	3404	4847	20	3	2	4	273	2	0	5	2	3	1	3	13	21	52	29	7	2	2	1	0	3	1	4	2	3	8709	0	56	8765
pre	p to evious ound	19999	24351	100	15	11	27	1299	39	3	25	42	16	17	39	71	120	204	138	34	11	7	9	6	2	7	15	16	32	46655	0	299	46954
Gran	nd Total	23403	29198	120	18	13	31	1572	41	3	30	44	19	18	42	84	141	256	167	41	13	9	10	6	5	8	19	18	35	55364	0	355	55719



8. Vellore Parliamentary Constituency and District Collector, Vellore-9

FINAL RESULT SHEET

[See Rule 56C(2)(C)]

ELECTION TO THE HOUSE OF THE PEOPLE FROM THE 8.VELLORE PARLIAMENTARY CONSTITUENCY - 2019

PART - I

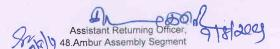
Total No. of Electors in the Assembly Segment:

224863

22486

UP TO ROUND - 7

N	No & Na	me of th	ne Asser	nbly Se	gment :		48.Amb	ur		_					١	lo.of vali	d votes ca	ast infavo	our of	-											OI IC			
	Polling Station No	D.M. KATHIR ANAND	A.C. SHANMUGAM	G.S. GANESAN YADAV	BISHOP GODFREY NOBLE	V. SEKAR	S, DIVYA	DEEPALAKSHMI	R. NARESH KUMAR	MOHANAM	A. VIJAY POUL RAJA	AGNI SRIRAMACHANDRAN	ARUMUGAM .P	K. KATHIRAVAN	M. KATHIRAVAN	E. KARUNANITHI	S. SHANMUGAM	K. SUGUMAR	P. CHELLAPANDIAN	V. SELVARAJ	T. DAVID	S, TAMIL SELVAN	A. NOORMUHAMAD	DR.K. PADMARAJAN	M.BALARAMAN	MURALI	P. RAASHID AHMED	M.R. VENKATESAN	J. S. K.	Total No.of valid votes	No.of rejected votes	NOTA	Total	No.of Tendered votes
1	85	125	427	ì	1	0	0	11	0	0	0	0	0	0	0	3	0	2	3	1	0	0	0	0	0	- 0	0	1	1	576	0	2	578	-
2	86	469	391	3	0	0	0	32	1	1	1	1	1	0	1	6	9	3	0	1	0	0	0	0	1	0	0	0	0	921	0	3	924	-
3	87	421	295	1	0	2	0	52	1	0	0	1	0	1	0	4	2	1	0	0	0	0	0	0	0	0	0	0	0	781	0	0	781	-
4	88	212	383	1	0	0	0	20	0	0	0	1	0	0	1	2	1	1	2	1	0	0	0	0	0	0	0	0	1	626	0	5	631	-
5	89	268	267	0	4	1	0	32	1	0	0	1	0	0	0	0	0	3	3	0	.1	0	0	0	0	0	0	0	0	581	0	6		
6	90	311	195	- 0	5	1	0	30	0	0	_ 0	2	0	0	0	1	0	3	0	0	0	1	0	0	0	0	0	0	0	549	0	5		+
7	91	466	327	1	1	0	1	50	0	0	0	2	1	2	0	2	0	1	1	1	0	0	0	0	0	0	0	1	0	857 727	0	13		
8	92	338	334	1	0	0	0	43	2	0	1	0	0	0	1	0	2	4	1	0	0	0	0	- 0	0	0	0	0	0	645	1,190	6	Attribut	
9	93	267	339	7	0	1	0	23	1	0	0	0	0	0	1	1	2	1	1	0	0	0	0	0	0	0	0	0	1	605	0	3	500	
10	94	241	330	1	2	0	0	25	0	0	0	0	0	0	0	0	0	2	1	0	0	0	0	1	, 1	0	0	0	0	605	120	10	100	
11	95	251	317	1	1	0	3	22	1	0	0	1	0	0	0	0	1	4	2	0	0	0	0	0	0	0	0	0	0	519	0	5	12000	
12	96	222	284	0	0	0	0	10	-	0	0	1		0	0	0	1	1	0	0	0	1	0	0	2	0	0	0	1	604	0	7	04000	
13	97	165	418	2	0	C	1	10		0	0	0	0	0	0	1	0	1	1	0	0	0	0	0	0	0	0	1	1	660	0	9	26505	
14	98	186		0	0	1	5	25 385		0	2	10		3	4	21	18	28	16	4	1	2	0		5	0	0	3	6			76	9332	2 (
pre	Total Up to evious tound	3942 23403		120				11/1/2000						18	42						13	9	10	6	5	8	19	18	35	55364	0	355	55719	9 1
Grai	nd Total	27345	33948	139	32	19	36	1957	49	4	32	54	21	21	46	105	159	284	183	45	14	11	10	7	10	8	19	21	41	64620	0	431	65051	1 (



Returning Officer, 8.Vellore Parliamentary Constituency and District Collector, Vellore-9 Counting Observer, 48 Ambur Assembly Segment To moon

FINAL RESULT SHEET

[See Rule 56C(2)(C)]

ELECTION TO THE HOUSE OF THE PEOPLE FROM THE 8.VELLORE PARLIAMENTARY CONSTITUENCY - 2019 PART - I

Total No. of Electors in the Assembly Segment :

224863

UP TO ROUND - 8

N	No & Na	me of th	ne Asser	nbly Se	gment :		48.Amb	ur						_		No of val	id votes c	ast infavo	our of														
	Polling Station No	D.M. KATHIR ANAND	A.C. SHANMUGAM	G.S. GANESAN YADAV	BISHOP GODFREY NOBLE	V. SEKAR	S. DIVYA	DEEPALAKSHMI	R. NARESH KUMAR	MOHANAM	A. VIJAY POUL RAJA	AGNI SRIRAMACHANDRAN	ARUMUGAM .P	K. KATHIRAVAN	M. KATHIRAVAN	E. KARUNANITHI	S. SHANMUGAM	K. SUGUMAR	P. CHELLAPANDIAN	V. SELVARAJ	T. DAVID	S. TAMIL SELVAN	A. NOORMUHAMAD	DR.K. PADMARAJAN	M.BALARAMAN	MURALI	P. RAASHID AHMED	M.R. VENKATESAN	J.S.K	Total No.of valid votes	No. of rejected votes	NOTA	Total
1	99	142	292	0	1	0	1	18	1	0	0	0	0	0	1	0	1	1	1	0	1	0	0	0	1	1	.0	0	0	462		4	466
2	100	207	447	1	1	0	0	21	0	0	0	0	0	0	1	1	0	2	4	0	0	0	0	0	0	0	1	0	2	688		7	695
3	101	370	256	0	1	0	1	35	0	0	0	0	0	0	0	C	2	3	1	1	0	0	0	C	0	0	0	0	0	670		9	679
4	102	220	283	1	0	1	0	11	0	1	0	0	0	0	C	1	1	_ 1	2	0	0	0	0	C	0	0	0	0	0	522	0	3	525 498
5	103	395	. 87	1	1	0	0	1	0	0	0	0	.0	0	0	0	.0	0	0	0	0	0	0	C	0	0	12	0	0	497 518		3	
6	104	455	48	0	0	0	0	9	0	0	0	0	0	C	(2	0	2	0	0	1	0	0		0	0	1	7	1	842		6	848
7	105	220	590	0	1	0	0	19	0	0	0	0	0	C	1	Ď á	0	1	0	0	0	0			0	0	0	0	1	644		3	647
8	106	165	449	1	0	0	0	25	0	0	0	0	(0			0	2	0	0	0	0)		0		0	1	0	580		14	
9	107	209	353	0	0	0	0	13	.0	0	0	0	(() () (0	1	2	0	0	0			1 0		0	0	1	691		20	
10	108	173	499	0	0	0	1	12	0	0	1	C	()	1	1 0		1	0							1	0	0	811		12	
11	109	230	563	2	2	-1	0	9	() 0	0	0 () () (0	0		1	1		, ,			0 0		C	0	0	539	0	15	554
12	110	176	336	0	0	C	1	16		1 0	0) 2				0	1		1	0		0 (0	0	0 0	0	0	0	0	613	0	18	631
13	111	249	342	3	0	10	0	12		1 (1	1 (0			2	0		0 (0	0	0 (0) 0	0	630	0	0	630
14	112	582			0	(0	4		0 (1 2	2 2		,		4	9 5	19	17	3		3	1	1	1 1	1	16	8	5	8707	0	115	8822
pr	Total Up to revious Round	3793 27345	550000					1957						2	1 4	6 10	5 159			45	14	4 1	1 1	0	7 10	8	15	21	41	64620			65051
	ind Total	31138	38531	148	39	2:	2 40	2162	5	2 :	5 34	4 50	5 2	2 2	1 5	0 11	4 164	4 30	200	48	1	7 1	2 1	1	8 1	1 9	35	5 29	46	73327	0	546	73873

Returning Officer, 8.Vellore Parliamentary Constituency and District Collector, Vellore-9

48 Ambur Assembly Segment

FINAL RESULT SHEET

[See Rule 56C(2)(C)]

ELECTION TO THE HOUSE OF THE PEOPLE FROM THE 8.VELLORE PARLIAMENTARY CONSTITUENCY - 2019 PART - I

Total No. of Electors in the Assembly Segment:

224863

No & Name of the Assembly Segment: 48.Ambur

UP TO ROUND - 9

INU OX IN	anne or c	IIC MSSC	mbly Se	gment.		48.Amb	Jui								No of val	d votes ca	st infavo	our of														UND -
Polling Station No	D.M. KATHIR ANAND	A.C. SHANMUGAM	G.S. GANESAN YADAV	BISHOP GODFREY NOBLE	V. SEKAR	S. DIVYA	DEEPALAKSHMI	R. NARESH KUMAR	MOHANAM	A. VIJAY POUL RAJA	AGNI SRIRAMACHANDRAN	ARUMUGAM .P	K. KATHIRAVAN	M. KATHIRAVAN	E. KARUNANITHI	S. SHANMUGAM	K. SUGUMAR	P. CHELLAPANDIAN	V. SELVARAJ	T. DAVID	S. TAMIL SELVAN	A. NOORMUHAMAD	DR.K. PADMARAJAN	M.BALARAMAN	MURALI	P. RAASHID AHMED	M.R. VENKATESAN	J.S.K	Total No.of valid votes	No.of rejected votes	NOTA	Total
113	582	79	1	0	1	0	30	0	1	2	0	0	0	0	0	4	2	0	0	0	0	0	0	0	0	5	0	î	708	0	2	710
114	472	38	0	0	0	0	3	0	0	1	0	0	0	0	0	0	5	. 0	0	0	Ø	0	0	0	0	0	0	0	519	0	1	520
115	711	65	1	1	1	0	54	2	0	1	2	0	1	0	0	2	3	0	0	0	0	0	1	0	1	3	0	0	849	0	1	850
116	479	98	0	0	0	0	4	0	0	0	0	0	1	0	0	0	1	0	0	0	0	0	0	0	0	0	0	0	583	0	6	589
117	550	199	1	1	0	0	6	0	0	0	1	1	1	0	0	0	8	0	0	0	0	0	0	0	0	1	0	0	769	0	4	773
118	652	96	2	1	0	0	4	0	0	0	0	0	0	0	0	2	5	0	0	1	0	0	0	- 0	0	0	0	0	763	0	4	767
119	611	89	0	0	0	0	19	0	ï	0	0	0	0	0	0	2	6	0	0	0	0	0	0	0	0	1	0	0	729	0	0	729
120	719	63	0	0	0	0	16	0	0	0	0	0	0	0	0	1	4	0	0	0	0	0	1	0	0	0	0	0	804	0	3	807
121	501	48	2	0	0	0	16	0	0	0	0	0	0	0	0	0	3	0	0	0	0	0	0	0	0	2	0	0	572	0	4	576
122	235	386	3	0	0	0	14	1	0	0	0	0	0	0	0	2	1	3	1	0	0	0	0	0	0	0	0	0	646	0	5	651
123	290	225	1	0	0	0	22	0	1	0	0	1	0	0	2	3	6	5	0	0	0	1	0	0	2	0	0	0	559	0	4	563
124	247	259	0	0	0	2	7	0	0	0	0	0	0	0	0	3	1	0	1	0	0	0	0.	0	0	0	0	1	521	0	8	529
125	261	150	0	0	0	0	11	0	0	0	0	1	0	0	0	1	5	0	0	0	0	0	0.	- 0	0	1	0	0	430		3	
126	613		0	0	0	0	22		0	0	2	0	1	0	0	3	3	0	0	0	0	0	0	0	0	.1	0	0	736	-	2	
Total Up to revious Round	31138		11	39	22	40	2162	52	5	34	56	22	21	50	114	164	303	200	48	17	12	11	8	11	9	35	29	46	73327	0	546	73873
rand Total	38061	40417	159	42	24	42	2390	55	8	38	61	25	25	50	116	187	356	208	50	18	12	12	10	11	12	49	29	48	82515	0	593	83108

Assistant Returning Officer. 9181209
96110 48. Ambur Assembly Segment

Returning Officer, 8 Vellore Parliamentary Constituency and District Collector, Vellore-9 (md)

FINAL RESULT SHEET

[See Rule 56C(2)(C)]

ELECTION TO THE HOUSE OF THE PEOPLE FROM THE 8.VELLORE PARLIAMENTARY CONSTITUENCY - 2019

PART - I

Total No. of Electors in the Assembly Segment:

224863

22400

UP TO ROUND - 10

lo & Na	me of t	he Asser	mbly Se	gment :	-	48.Amb	ur		7						lo,of valid	d votes ca	st infavo	ur of												7		
Polling Station No	D.M. KATHIR ANAND	A.C. SHANMUGAM	G.S. GANESAN YADAV	BISHOP GODFREY NOBLE	V. SEKAR	S. DIVYA	DEEPALAKSHMI	R. NARESH KUMAR	MOHANAM	A. VIJAY POUL RAJA	AGNI SRIRAMACHANDRAN	ARUMUGAM .P	K. KATHIRAVAN	M. KATHIRAVAN	E. KARUNANITHI	S. SHANMUGAM	K. SUGUMAR	P. CHELLAPANDIAN	V. SELVARAJ	T. DAVID	S, TAMIL SELVAN	A. NOORMUHAMAD	DR.K. PADMARAJAN	M.BALARAMAN	MURALI	P. RAASHID AHMED	M.R. VENKATESAN	J.S.K	Total No.of valid votes	No.of rejected votes	NOTA	Total
127	374	198	0	1	1	0	16	1	0	0	0	0	0	0	0	0	3	0	0	0	0	0	0	0	0	1	0	0	595	0	5	600
128	618	223	3	0	0	0	21	0	0	0	1	0	0	1	1	1	2	2	0	0	0	1	0	0	1	0	0	0	875	0	1	876
129	550	194	0	0	0	0	38	1	0	1	0.	0	0	0	0	1	6	1	0	0	0	0	0	0	1	0	0	0	793	0	3	796
130	356	94	0	0	0	0	10	1	0	0	1	0	0	0	0	3	0	0	0	0	0	0	0	0	0	0	0	0	465	0	5	470
131	224	140	1	0	0	0	12	0	0	0	0	0	0	2	0	1	2	1	0	0	0	0	1	0.	0	0	0	0	384	0	4	388
132	348	184	0	0	0	0	17	0	0	0	0	0	0	0	0	1	3	1	0	0	0	.0	0	- 0	0	0	0	0	554	0	5	559
133	368	220	2	1	0	0	21	1	0	0	2	0	0	0	0	0	_ 2	1	0	0	0	0	0	0	0	0	0	0	618		2	620
134	426	62	0	0	0	0	2	0	0	0	0	0	0	0	0	0	2	0	0	0	0	0	0	0	0	3	- 0	0	495		1	496
135	515	99	0	0	0	0	- 6	0	0	0	0	0	0	0	0	0	2	1	0	0	0	0	0	0	0	-1	0	0	624	-	6	4475
136	532	88	0	0	0	0	4	0	0	0	1	0	0	0	0	3	5	0	0	0	0	- 0	0	0	0	0	0	1	634	0	3	
137	349	92	0	0	0	0	9	0	0	0	0	1	0	0	0	0	0	0	0	0	0	0	0	0	0	0	0	0	451	0	2	
138	513	289	2	0	O	0	20	0	0	4	0	0	0	0	2	0	4	3	0	0	0	0	0	.0	0	0	1	0	838		3	2020
139	636	189	0	0	0	0	27	0	0	0	1	0	1	0	0	0	4	3	0	0	0	1	0	- 0	0	2	0	0	864 493		2	49
140	412	68	0	0	C	0	8	0	0	0	0	0	0	0	0	0	3	0	1	1	0	2	0	0	2	7	0	1	8683	-	45	- 50
otal p to	6221	2140	8	2	1	0	211	4	0	5	6	1	1	3	3	10	38		1	1	0		40				29	48	82515			8310
vious ound	38061	40417	159	42	24	42	2390	55	8	38	61	25	25	50	116	187	356	208	50	18	12	12	10	3.1	12	. 43	23	40	02010	•	228	3310
d Total	44282	42557	167	44	25	42	2601	59	8	43	67	26	26	53	119	197	394	221	51	19	12	14	11	11	14	56	30	49	91198	0	638	91836



Returning Officer, 8.Vellore Parliamentary Constituency and District Collector, Vellore-9 Clives

FORM 20 FINAL RESULT SHEET

[See Rule 56C(2)(C)]

ELECTION TO THE HOUSE OF THE PEOPLE FROM THE 8.VELLORE PARLIAMENTARY CONSTITUENCY - 2019 PART - I

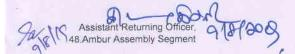
Total No. of Electors in the Assembly Segment:
No & Name of the Assembly Segment:
48

224863

48.Ambur

UP TO ROUND - 11

				mory se			70.AIII									No.of val	id votes o	cast infavo	our of	, ,	+:										2 15		
St	blling ation No	D.M. KATHIR ANAND	A.C. SHANMUGAM	G.S. GANESAN YADAV	BISHOP GODFREY NOBLE	V. SEKAR	S. DIVYA	DEEPALAKSHMI	R. NARESH KUMAR	MOHANAM	A. VIJAY POUL RAJA	AGNI SRIRAMACHANDRAN	ARUMUGAM P	K. KATHIRAVAN	M. KATHIRAVAN	E. KARUNANITHI	S. SHANMUGAM	K. SUGUMAR	P. CHELLAPANDIAN	V. SELVARAJ	T. DAVID	S. TAMIL SELVAN	A. NOORMUHAMAD	DR.K. PADMARAJAN	M.BALARAMAN	MURALI	P. RAASHID AHMED	M.R. VENKATESAN	J.S.K	Total No.of valid votes	No.of rejected votes	NOTA	Total
1	141	689	162	0	0	0	0	24	1	0	ô	0	0	0	0	0	O	10	2	0	0	0	0	-0	0	1	- 1	0	0	890	0	2	892
2 1	142	497	83	1	0	0	0	6	0	0	0	2	0	0	0	î	1	9	0	0	1	.0	0	0	0	0	4	0	0	605	0	2	607
1	143	593	60	0	0	0	0	11	0	0	0	0	0	0	0	0	1	8	2	0	0	0	0	0	0	0	4	. 0	1	680	0	9	689
	144	392	371	2	0	.0	0	23	0	0	0	1	1	1	0	2	1	5	2	1	0	0	0	0	0	0	1	- 0	1	804	0	6	810
	145	427	151	0	1	0	0	12	ő	0	o	0	0	0	2	0	1	6	2	0	0	0	0	0	0	0	0	0	0	602	0	0	602
1	146	368	280	0	0	0	0	48	2	0	0	2	0	0	0	0	0	8	1	0	0	0	0	0	0	0	0	0	0	709	0	8	717
1	147	754	92	0	0	0	0	6	0	0	0	1	0	0	0	0	0	6	1	0	0	1	1	0	0	0	2	.0	0	864	0	3	867
1	148	665	56	0	0	0	0	4	0	0	0	0	0	0	0	1	0	3	0	0	0	0	0	0	0	0	- 0	0	0	729	0	3	732
1	149	260	39	0	0	0	0	0	0	0	0	0	0	0	0	0	- 0	0	0	0	0	0	0	0	0	0	0	0	0	299	0	2	301
) 1	150	790	49	0	1	0	0	9	0	0	0	1	0	0	0	0	0	-1	Ō	0	0	0	0	0	0	0	4	0	0	855	0	1	856
0 1	151	725	44	2	0	0	0	12	0	0	1	2	1	0	1	0	0	4	1	0	0	0	0	0	0	0	2	0	0	795	0	2	797
2 1	152	591	38	0	0	0	0	7	0	0	1	0	0	0	0	0	0	6	1	1	0	0	1	0	0	0	2	0	0	648	0	2	650
3	153	674	39	0	0	0	0	6	0	0	0	1	0	0	0	0	0	1	0	Ó	0	0	0	0	0	0	2	0	0	723	0	3	726
4 1	154	332	39	0	0	0	0	4	0	0	ō	0	0	0	0	0	4	1	0	0	0	0	0	0	0	0	0	0	0	380	0	1	381
Tot		7757	1503	5	2	0	0	172	3	0	2	10	2	1	3	4	8	68	12	2	1	1	2	0	0	1	22	0	2	9583	0	44	9627
Up i previo Rou	ous	44282	42557	167	44	25	42	2601	59	8	43	67	26	26	53	119	197	394	221	51	19	12	14	11	11	14	56	30	49	91198	0	638	91836
rand	Total	52039	44060	172	46	25	42	2773	62	8	45	77	28	27	56	123	205	462	233	53	20	13	16	11	11	15	78	30	51	100781	0	682	1E+05



Returning Officer, 8.Vellore Parliamentary Constituency and District Collector, Vellore-9 OF GUD

FORM 20 FINAL RESULT SHEET [See Rule 56C(2)(C)]

ELECTION TO THE HOUSE OF THE PEOPLE FROM THE 8.VELLORE PARLIAMENTARY CONSTITUENCY - 2019 PART - I

Total No. of Electors in the Assembly Segment:

224863

No & Name of the Assembly Segment: 48.Ambur

UP TO ROUND - 12

	NO & Na	ime or t	ne Asse	тыу зе	gment :		48.Amb	, ui								Vo.of vali	d votes c	ast infavo	our of			-											
SI. No	Polling Station No	D.M. KATHIR ANAND	A.C. SHANMUGAM	G.S. GANESAN YADAV	BISHOP GODFREY NOBLE	V, SEKAR	S. DIVYA	DEEPALAKSHMI	R. NARESH KUMAR	MOHANAM	A. VIJAY POUL RAJA	AGNI SRIRAMACHANDRAN	ARUMUGAM P	K. KATHIRAVAN	M. KATHIRAVAN	E. KARUNANITHI	S, SHANMUGAM	K. SUGUMAR	P. CHELLAPANDIAN	V. SELVARAJ	T. DAVID	S. TAMIL SELVAN	A. NOORMUHAMAD	DR.K. PADMARAJAN	M.BALARAMAN	MURALI	P. RAASHID AHMED	M.R. VENKATESAN	J.S.K	Total No.of valid votes	No.of rejected votes	NOTA	Total
1	155	742	200	0	0	0	0	36	0	1	0	2	0	1	0	0	4	1	0	0	,0	0	0	1	0	- 0	0	0	1	989	0	1	990
2	156	526	29	0	0	1	0	6	0	0	0	1	0	0	0	0	2	5	0	0	0	0	1	0	0	0	1	0	0	572	0	1	573
3	157	721	43		1	0	0	1	0	0	1	.1	0	0	0	0	2	4	1	0	0	0	0	0	0	0	2	0	0	778	0	2	780
4	158	687	36	0	2	0	1	13	D	0	0	1	0	1	0	0	0	1	0	0	0	1	0	0	0	0	4	0	0	747	0	2	749
5	159	433	345	1	0	0	1	25	0	0	2	0	0	0	0	1	0	1	5	1	0	0	0	0	0	0	3	0	0	818	0	3	821
6	160	402	396	0	0	0	0	19	1	0	0	0	0	0	0	0	1	3	2	0	0	0	0	0	0	0	0	0	0	824	0	4	828
7	161	773	77	0	0	0	0	5	0	0	0	1	0	0	0	0	2	1	0	0	0	0	1	0	0	0	-2	0	1	863	0	1.	864
8	162	529	63	0	0	0	0	15	0	0	0	1	0	0	0	0	2	4	1	0	0	0	0	0	. 0	0	2	0	0	617	0	9	626
9	163	397	41	0	0	0	0	4	0	0	1	2	0	.0	0	0	1	0	0	0	0	0	- 0	0	0	0	1	0	0	447	0	1	448
10	164	595	76	0	0	1	0	6	0	0	0	0	0	.0	0	0	0	2	0	0	0	0	0	.0	0	0	2	0	0	682	0	2	5.5W
11	165	567	335	1	0	0	0	10	0	0	0	3	0	1	0	3	1	6	3	1	0	0	0	0	0	0	0	0	0	931	0	2	
12	166	376	429	2	0	1	0	27	.0	0	1	0	3	0	1	3	1	0	2	0	0	0	0	0	0	0	0	0	0	846 635		5	851 640
13	167	508	116	0	1	0	0	7	0	0	0	0	0	0	0	0	0	2	0	0	0	0	0	0		0	1	0	0	642		5	647
14	168	440	1000		0	0	0	10	0	0	0	2	.0		0	1	1	2	2	0	0	0	2		0	0	18	0	3	10391	0	43	10434
pı	Total Up to revious Round	7696 52039				25	42	184 2773	62	8	45					123				53		13				15			51	100781	0	682	15+05 100463
	and Total	59735	46429	177	50	28	44	2957	63	9	50	91	31	30	57		222	494	249	55	20	14	18	12	11	15	96	30	- 1	111172	0		1E+05

48 Ambur Assembly Segment

8.Vellore Parliamentary Constituency and District Collector, Vellore-9

FINAL RESULT SHEET

[See Rule 56C(2)(C)]

ELECTION TO THE HOUSE OF THE PEOPLE FROM THE 8.VELLORE PARLIAMENTARY CONSTITUENCY - 2019 PART - I

Total No. of Electors in the Assembly Segment:

224863

UP TO ROUND - 13

	ame of the A					48.Amb	ur															- "								UP TO	O ROU	JND - 13	
				V//											No,	of valid vo	tes cast	infavour o	of											-			
Polling Station No	D.M. KATHIR ANAND	A.C. SHANMUGAM	G.S. GANESAN YADAV	BISHOP GODFREY NOBLE	V. SEKAR	S. DIVYA	DEEPALAKSHMI	R. NARESH KUMAR.	MOHANAM	A. VIJAY POUL RAJA	AGNI SRIRAMACHANDRAN	ARUMUGAM .P	K. KATHIRAVAN	M. KATHIRAVAN	E. KARUNANITHI	S. SHANMUGAM	K. SUGUMAR	P. CHELLAPANDIAN	V. SELVARAJ	T. DAVID	S. TAMIL SELVAN	A. NOORMUHAMAD	DR.K. PADMARAJAN	M.BALARAMAN	MURALI	P. RAASHID AHMED	M.R. VENKATESAN	J.S.K	Total No. of valid votes	No.of rejected votes	NOTA	Total	No.of Tendered votes
169	373	223	0	2	o	0	5	0	1	0	0	0	0	0	1	4	2	0	0	0	0	0	0	0	0	0	0	1	612	0	3	615	V
170	345	143	0	0	0	2	4	0	0	0	2	0	0	0	0	0	1	1	1	0	0	e 0	0	0	0	0	0	0	499	0	9	508	C
171	153	346	1	0	0	0	4	0	0	1	1	0	1	0	0	1	0	4	1	.0	0	0	0	0	1	0	0	0	514	0	7	521	C
172	122	315	0	0	0	2	16	1	0	0	0	0	0	0	- 0	1	2	1	0	0	0	0	0	0	0	0	0	0	460	0	15	475	C
173	165	339	0	1	0	0	31	0	0	0	0	0	0	2	1	0	1	2	0	0	0	0	0	1	0	0	0	0	543	0	7	550	(
174	177	428	4	0	0	0	16	1	.0	o	1	0	0	0	1	0	2	3	0	0	0	0	0	1	0	0	1	0	635	0	11	646	
175	286	489	1	1	0	0	18	1	0	1	1	1	0	0	2	1	1	1	0	0	0	0	0	0	0	0	.1	1	806	0	8	814	(
176	146	412	0	0	0	. 1	14	1	0	0	0	0	0	0	0	0	Ó	1	0	0	0	0	0	, 0	0	0	0	1	576	0	15	591	(
177	218	390	2	0	0	0	14	0	0	2	0	0	0	1	1	2	4	3	0	0	0	_ 0	0	0	0	1	0	0	638	0	7	645	(
178	356	541	0	2	0	0	29	3	0	0	1	0	2	0	0	6	2	2	0	0	. 0	0	0	0	0	0	0	1	945	0	7	952	(
179	304	244	0	0	0	0	37	0	0	0	1	0	0	0	0	0	3	1	0	0	0	0	0	0	0	0	0	0	590	0	2	592	(
180	256	358	4	0	0	1	56	0	0	0	0	0	1	1	0	2	7	2	2	1	0	1	0	1	0	1	1	1	696	0	8	704	0
181	235	369	1	0	0	0	30	O	0	0	0	0	1	0	1	1	1	1	- 2	0	0	0	1	0	0	Ö	0	1	644	0	9	653	0
182	249	169	0	0	0	1	18	1	0	1	1	0	0	0	1	1	0	2	0	1	0	0	0	0	0	0	0	0	445	0	1	446	
Total	3385	4766	13	6	0	7	292	8	1	5	8	1	5	4	8	19	26	24	6	2	0	1	1	3	1	2	3	6	8603	0	109	8712	0
Up to revious Round	59735	46429	177	50	28	44	2957	63	9	50	91	31	30	57	131	222	494	249	55	20	14	18	12	11	15	96	30	54	111172	0	725	111897	C
and Tota	63120	51195	190	56	28	51	3249	71	10	55	99	32	35	61	139	241	520	273	61	22	14	19	13	14	16	98	33	60	119775	0	834	120609	C



8 Vellore Parliamentary Constituency and District Collector, Vellore-9

48.Ambur Assembly Segment

FINAL RESULT SHEET

[See Rule 56C(2)(C)]

ELECTION TO THE HOUSE OF THE PEOPLE FROM THE 8.VELLORE PARLIAMENTARY CONSTITUENCY - 2019 PART - I

Total No. of Electors in the Assembly Segment:

224863

No & Name of the Assembly Segment:

48.Ambur

LIP TO POLIND - 14

					egment	T:	48.Ami								N	o of valid	votes c	ast infa	vour of												OP I	O RO	UND - 14	
SI. No	Polling Station No	D.M. KATHIR ANAND	A.C. SHANMUGAM	G.S. GANESAN YADAV	BISHOP GODFREY NOBLE	V. SEKAR	S. DIVYA	DEEPALAKSHMI	R. NARESH KUMAR	MOHANAM	A. VIJAY POUL RAJA	AGNI SRIRAMACHANDRAN	ARUMUGAM .P	K. KATHIRAVAN	M. KATHIRAVAN	E. KARUNANITHI	S. SHANMUGAM	K SUGUMAR	P. CHELLAPANDIAN	V. SELVARAJ	T. DAVID	S. TAMIL SELVAN	A. NOORMUHAMAD	DR.K. PADMARAJAN	M.BALARAMAN	MURALI	P. RAASHID AHMED	M.R. VENKATESAN	J.S.K	Total No.of valid votes	No.of rejected votes	NOTA	Total	No of Tourist
1	183	248	257	1	0	0	0	30	0	1	0	1	0	0	0	0	3	3	0	1	1	0	3	1	0	0	1	1	1	553	0	10	563	,
2	184	180	310	1	0	0.	0	19	0	0	0	0	0	1	1	0	1	1/	3	ō	0	0	0	0	0	0	0	0	0	517	0	4	521	
3	185	141	169	0	0	0	o	11	0	0	0	0	0	0	0	0	0	2	3	1	1	0	0	0	0	0	0	0	1	329	0	1	330	
4	186	298	283	0	0	0	2	24	0	0	0	0	0	0	1	1	3	4	0	1	0	0	0	0	0	0	0	0	1	618	0	3	621	
5	187	203	270	1	0	0	1	29	0	0	0	0	0	0	0	0	0	4	2	0	2	0	1	0	0	0	0	0	0	513	0	4	517	
6	188	286	442	4	0	0	0	8	0	0	0	0	0	0	0	0	1	2	1	0	0	0	0	0	0	0	1	0	1	746	0	7	753	
7	189	255	296	1	0	0	0	17	0	0	0	0	0	0	0	2	1	4	2	0	0	0	1	0	0	0	0	0	0	579	0	3	582	
3	190	241	283	3	1	0	1	16	0	0	1	0	0	0	1	0	2	1	0	0	0	0	0	0	0	0	0	0	0	550	0	3	553	
9	191	288	449	2	0	0	o	33	0	0	1	1	1	0	1	1	11	15	2	0	1	0	3	0	0	0	0	0	3	812	0	8	820	-
0	192	300	219	1	0	0	0	17	0	0	1	0	0	0	0	0	0	3	0	1	1	0	0	0	0	. 0	0	0	0	543	0	4	544	1
1	193	286	319	1	1	0	0	6	0	0	1	1	0	0	0	0	0	6	1	0	0	0	0	0	0	.0	0	0	0	622	0	9	631	27
2	194	198	255	1	0	0	1	11	4	0	0	0	0	0	0	0	1	1	1	0	0	0	0	0	0	0	0	0	0	473	0	4	477	-
3	195	273	353	1	0	0	0	6	0	0	1	0	0	1	0	0	1	1	0	0	0	0	0	0	0	. 0	0	0	0	637	0	2	639	
4	196	314	397	3	1	0	0	25	0	0	0	0.	0	0	0	0	1	10	7	2	1	1	0	0	0	0	1	0	0	763	0	11	774	1
	otal	3511	4302	20	3	0	5	252	4	1	5	3	1	2	4	4	25	57	22	6	7	1	8	1	0	0	3	1	7	8255	0	70	8325	1
pre	p to vious ound	63120	51195	190	56	28	51	3249	71	10	55	99	32	35	61	139	241	520	273	61	22	14	19	13	14	16	98	33	60	119775	0	834	120609	(
ran	d Total	66631	55497	210	59	28	56	3501	75	11	60	102	33	37	65	143	266	577	295	67	29	15	27	14	14	16	101	34	67	128030	0	904	128934	c

Returning Officer, 8.Vellore Parliamentary Constituency and District Collector, Vellore-9

48.Ambur Assembly Segment

FINAL RESULT SHEET

[See Rule 56C(2)(C)]

ELECTION TO THE HOUSE OF THE PEOPLE FROM THE 8.VELLORE PARLIAMENTARY CONSTITUENCY - 2019 PART - I

Total No. of Electors in the Assembly Segment :

224863

No & Name of the Assembly Segment :

48.Ambur

				,					4							No.of	valid v	otes ca	st infa	vour of														
	Polling Station No	D.M. KATHIR ANAND	A.C. SHANMUGAM	G.S. GANESAN YADAV	BISHOP GODFREY NOBLE	V. SEKAR	S. DIVYA	DEEPALAKSHMI	R. NARESH KUMAR	MOHANAM	A. VIJAY POUL RAJA	AGNI SRIRAMACHANDRAN	ARUMUGAM .P	K KATHIRAVAN	M. KATHIRAVAN	E KARUNANITHI	S. SHANMUGAM	K. SUGUMAR	P. CHELLAPANDIAN	V. SELVARAJ	T, DAVID	S. TAMIL SELVAN	A. NOORMUHAMAD	DR.K PADMARAJAN	M.BALARAMAN	MURALI	P. RAASHID AHMED	M.R. VENKATESAN	J. S. K	Total No.of valid votes	No.of rejected votes	NOTA	Total	No.of Tendered votes
1	197	268	389	o	0	0	0	10	0	0	0	0	0	0	O	0	1	7	3	1	0	0	0	0	0	0	1	0	1	681	0	8	689	0
2	198	287	207	0	1	0	0	10	0	0	1	0	0	0	0	3	1	1	2	0	1	0	1	0	0	1	0	0	0	516	0	4	520	0
3	199	403	452	1	0	0	1	15	5	0	0	0	0	0	0	1	0	5	4	0	0	0	0	1	1	0	2	0	.0	891	0	4	895	0
4	200	330	572	3	1	0	2	9	4	o	0	0	0	0	0	0	2	11	4	3	0	0	0	0	1	0	0	0	0	942	0	4	946	0
5	201	305	241	- 2	0	0	0	8	11	0	o	1	1	0	0	0	1	5	2	1	0	0	0	0	0	0	1	0	1	580	0	6	586	0
6	202	420	432	0	2	0	0	60	1	0	0	0	0	0	1	0	0	5	5	1	0	0	0	0	1	0	0	0	0	928	0	5	933	0
7	203	290	290	0	0	0	0	8	5	0	0	2	- 1	0	0	1	5	1	0	Ö	0	0	0	0	0	0	0	0	0	603	0	5	608	0
8	204	365	298	0	0	0	0	23	1	0	0	2	0	1	1	0	0	4	0	1	0	0	0	0	0	1	0	-1	0	698	0	3	701	0
9	205	351	258	1	0	0	1	1	0	O	.0	0	1	2	0	0	1	9	1	0	0	0	2	0	1	. 0	0	0	1	630	0	- 6	636	0
10	206	329	455	2	1	0	0	12	4	0	2	1	0	1	0	3	4	6	0	0	1	1	1)	0	0	0	0	0	1	824	0	12	836	0
11	207	415	353	5	0	0	0	18	0	0	1	0	0	1	2	0	1	3	2	0	0	0	0	0	0	0	0	0	1	802	0	20	822	0
12	208	381	312	2	1	1	0	25	0	0	0	1	0	0	1	2	3	3	1	0	0	0	0	0	0	1	0	0	2	736	0	8	744	0
13	209	270	297	2	1	0	0	6	0	0	0	1	0	1	1	1	5	5	0	0	-0	1	0	0	0	0	0	0	0	591	0	2	593	0
14	210	232	445	1	0	0	1	8	1	1	2	1	0	0	0	2	1	3	3	2	0	0	0	0	0	0	0	0	0	703	0		703	0
	Total	4646	5001	19	7	1	5	213	32	1	6	9	3	6	6	13	25	68	27	9	2	2	4	1	4	3	4	1	7	10125	0	87	10212	0
pr	Up to evious Round	66631	55497	210	59	28	56	3501	75	11	60	102	33	37	65	143	266	577	295	67	29	15	27	14	14	16	101	34	67	128030	0	904	128934	0
Gra	nd Total	71277	60498	229	66	29	61	3714	107	12	66	111	36	43	71	1175	291	645	322	76	31	17	31	15	18	19	105	35	74	138155	0	991	139146	0

Returning Officer, 8.Vellore Parliamentary Constituency District Collector, Vellore-9

48 Ambur Assembly Segment

UP TO ROUND - 15

FINAL RESULT SHEET

[See Rule 56C(2)(C)]

ELECTION TO THE HOUSE OF THE PEOPLE FROM THE 8.VELLORE PARLIAMENTARY CONSTITUENCY - 2019 PART - I

Total No. of Electors in the Assembly Segment :
No & Name of the Assembly Segment :

224863

48.Ambur

UP TO ROUND - 16

INC	O & IVAI	me of the	Assemi	ny segn	iciic.		+O.AIIID									No.of v	alid vote	es cast in	favour o	f									- 1		-		-	_
I. S	Polling Station No	D.M. KATHIR ANAND	A.C. SHANMUGAM	G.S. GANESAN YADAV	BISHOP GODFREY NOBLE	V. SEKAR	S DIVYA	DEEPALAKSHMI	R. NARESH KUMAR	MOHANAM	A. VIJAY POUL RAJA	AGNI SRIRAMACHANDRAN	ARUMUGAM .P	K. KATHIRAVAN	M. KATHIRAVAN	E. KARUNANITHI	S. SHANMUGAM	K. SUGUMAR	P. CHELLAPANDIAN	V. SELVARAJ	T. DAVID	S. TAMIL SELVAN	A. NOORMUHAMAD	DR.K. PADMARAJAN	M.BALARAMAN	MURALI	P. RAASHID AHMED	M.R. VENKATESAN	J.S.K	Total No.of valid votes	No.of rejected votes	NOTA		No.of Tendered votes
+	10000	777			00	0	0	16	0	0	0		0	0	0	1	0	7	4	0	1	0	0	0	0	0	1	0	1	580	0	2	582	C
-	211	267	279	2	9	0	0	0		0	0	0	0	0	0	2	1	3	0	0	0	0	. 0	0	0	0	0	0	0	399	0	2	401	C
+	212	218	175	01	O	0	0		9	0	0	1	0	0	0	1	2	2	1	0	0	0	c	0	0	C	0	0	0	470	0	3	473	C
3	213	259	198	0	0	0	0	4	6	0	0	2	0	0	1	2	3	1	1	0	0	0	C	0 0	0	0	0	0	0	579	0	3	582	0
	214	306	240	4	.0	0	0	19	0		0	-	0	0	1	6	4	4	5	1	0	0	(0 0	0	.0	0	0	0	690	0	6	696	(
i	215	319	330	3	0	1	.0	13	0	0	2	1			0	,	2	4	1	0	0	0	(0 0) 0) 1	1	0	775	0	2	777	6)
5	216	414	333	2	0	0	2	9	0	0	0	3	1	3	0	3		4	4	0	0	0	(0 0	0	(0	0	1	685	0	1	686	d
ri:	217	314	335	3	2	2	0	11	0	0	0	1	3						2	0	0	0	(0 0	0 0	(0 0	0	4	786	0	9	795	-
3	218	319	429	2	0	0	0	20	1	0	0	0	2		0			, ,	2	0	0	0		0) 6		0 0	0	0	623	0	3	626	1
9	219	322	276	1	1	0	0	9	2	1	0	0	0		.0	4		3		-		0		0	1 (0 0	0	0	638	0	6	644	(
10	220	296	313	1	0	0	2	17	0	2	C	0	0	1	L	1			0	1		0		0	0 (0 0	0	0	707	0	3	710	(
11	221	316	361	0	0	0	0	24	0	0	C	1	0) (2		3 0	0	0							0	0	0	481	0	4	485	
12	222	297	172	0	C	0	0	5	0	0	0	1	0	1) (0		1 3	2	.0	0	0		0			1 (0	503	0	7	510	
13	223	263	223	0	C	0	0	4	0	0	() (0		0 (0		3 5	1	1		1		0					ò	511	0	1	512	
14	224	211	270	4		0	0	15	0	0		2 1)	1	1 3		0 1	0			0		0	1	2	1 2	1	6	8427	0	52	8479	_
	otal	4121	3934	22	3	3	4	166	5	3	4	4 12	2 6		3	3 28	2:	5 43	23	-				0								004	139146	
pre	lp to evious ound	71277	60498	229	66	29	61	3714	107	12	60	6 111	36	4	3 7	1 156	29	1 645	322	76	31	1 17	3	1 1	5 1	3 1				138155		991		
Gran	nd Total	75398	64432	251	69	32	65	3880	112	15	70	0 123	3 42	2 4	6 7	4 184	31	6 688	345	80	32	2 18	3	31 1	6 2	2	0 10		80	146582	0	1043	147625	

Assistant Returning Officer S (2) 200 48. Ambur Assembly Segment

Returning Officer, 8 Vellore Parliamentary Constituency and District Collector, Vellore-9 James Comment

FINAL RESULT SHEET

[See Rule 56C(2)(C)]

ELECTION TO THE HOUSE OF THE PEOPLE FROM THE 8.VELLORE PARLIAMENTARY CONSTITUENCY - 2019 PART - I

Total No. of Electors in the Assembly Segment:


224863

Ambur

UP TO ROUND - 17

1	NO & Na	me of the	Assembly	y Segm	ent :		48.Amb	our							N	o.of val	id votes	cast inf	avour of													J KOOM	
	Polling Station No	D.M. KATHIR ANAND	A.C. SHANMUGAM	G.S. GANESAN YADAV	BISHOP GODFREY NOBLE	V. SEKAR	S. DIVYA	DEEPALAKSHMI	R. NARESH KUMAR	MOHANAM	A. VIJAY POUL RAJA	AGNI SRIRAMACHANDRAN	ARUMUGAM .P	K. KATHIRAVAN	M. KATHIRAVAN	E. KARUNANITHI	S. SHANMUGAM	K. SUGUMAR	P. CHELLAPANDIAN	V. SELVARAJ	T. DAVID	S. TAMIL SELVAN	A. NOORMUHAMAD	DR.K. PADMARAJAN	M.BALARAMAN	MURALI	P. RAASHID AHMED	M.R. VENKATESAN	J.S.K	Total No.of valid votes	No. of rejected votes	NOTA	Total
1	225	216	267	1	0	1	0	12	1	0	0	0	0	0	2	3	4	2	2	1	0	0	. 0	0	0	1	1	0	1	515	0	4	519
2	226	275	373	3	0	0	0	12	0	0	3	1	0	1	1	0	1	3	3	0	0	0	0	0	1	0	0	0	0	677	0	3	680
3	227	196	274	0	1	0	1	5	0	0	0	0	0	1	1	1	0	4	0	0	0	0	1	0	0	0	0	0	1	486	0	7	493
4	228	173	325	5	2	2	1	8	1	0	0	2	1	0	2	3	6	- 5	8	1	0	0	0	0	0	0	0	0	2	547	0	3	550
5	229	113	180	1	0	0	0	7	í	0	0	0	. 0	0	1	1	2	2	1	0	0	0	0	0	0	0	0	0	0	309	0	1	310
6	230	238	558	2	1	0	0	4	0	0	0	2	1	1	0	8	1	3	4	0	1	0	0	0	0	0	0	0	3	827	0	5	832
7	231	286	644	11	3	3	1	4	3	1	0	ī	0	3	4	1	10	8	3	2	0	0	0	1	0	0	0	2	1	992	0	5	
8	232	316	430	6	3	1	0	6	2	0	0	0	1	2	1	4	7	4	3	1	0	0	1	0	1	1	1	5	1	797	0	12	
9	233	36	322	0	0	0	0	0	0	0	0	0	0	0	0	1	0	0	1	0	0	0	. 0	0	0	0	0	0	0	360	0	0	200 2016
10	234	123	261	. 1	0	0	0	2	1	0	0	0	0	0	0	0	1	2	0	0	1	0	0	0	-0	0	.0	0	0	392	0	1	393
11	235	214	265	1	0	4	0	6	0	0	0	0	0	0	0	1	3	2	1	0	0	0	0	0	0	0	0	1	0	498	0	3	35577
12	236	222	317	2	0	0	- 0	10	1	0	1	1	0	0	0	2	1	1	1	0	1	0	0	0	0	0	0	0	0	560	0	4	564
13	237	316	516	1	0	0	0	9	- 0	0	0	0	0	1	1	0	3	2	3	0	0	0	0	0	0	0	0	0	0	852	0	2	-
14	238	331	333	1	1	0	0	9	2	0	0	1	0	0	2	2	2		0	0	0	0	0	0	0	0	0	0	1	689	0	- 4	693
	Total	3055	5065	35	11	11	3	94	12	1	4	8	3	9	15	27	41	42	30	5	3	0	2	1	2	2	2	8	10	8501	0	54	
pr€	Ip to evious ound	75398	64432	251	69	32	65	3880	112	15	70	123	42	46	74	184	316	688	345	80	32	18	31	16	20	20	107	36	80	146582	0	1043	147625
Gran	nd Total	78453	69497	286	80	43	68	3974	124	16	74	131	45	55	89	211	357	730	375	85	35	18	33	17	22	22	109	44	90	155083	0	1097	156180





Returning Officer, 8 Vellore Parliamentary Constituency and District Collector, Vellore-9 Samo

FINAL RESULT SHEET

[See Rule 56C(2)(C)]

ELECTION TO THE HOUSE OF THE PEOPLE FROM THE 8.VELLORE PARLIAMENTARY CONSTITUENCY - 2019 PART - I

Total No.of Electors in the Assembly Segment: No & Name of the Assembly Segment :

224863

48.Ambur

UP TO ROUND - 18

																No.	of valid v	otes cas	t infavou	r of											UF I	O ROO	ND - 18	
SI. No	Polling Station No	D.M. KATHIR ANAND	A.C. SHANMUGAM	G.S. GANESAN YADAV	BISHOP GODFREY NOBLE	V. SEKAR	S. DIVYA	DEEPALAKSHMI	R. NARESH KUMAR	MOHANAM	A. VIJAY POUL RAJA	AGNI SRIRAMACHANDRAN	ARUMUGAM P	K. KATHIRAVAN	M. KATHIRAVAN	E. KARUNANITHI	S. SHANMUGAM	K. SUGUMAR	P. CHELLAPANDIAN	V, SELVARAJ	T. DAVID	S. TAMIL SELVAN	A. NOORMUHAMAD	DR.K. PADMARAJAN	M.BALARAMAN	MURALI	P. RAASHID AHMED	M.R. VENKATESAN	J.S.K	Total No.of valid votes	No. of rejected votes	NOTA	Total	No.of Tendered votes
1	239	129	271	1	0	0	0	5	2	0	0	0	0	0	1	0	1	4	5	1	2	0	0	0	0	0	0	0	1	423	0	4	427	
2	240	177	325	1	0	1	1	6	1	0	0	0	1	0	2	0	0	2	5	0	0	0	1	0	0	0	0	0	1	524	0	8	532	
3	241	346	353	3	0	1	0	21	3	0	o	0	0	0	0	1	2	2	1	0	0	0	0	0	0	0	0	0	0	733	0	8	741	
4	242	266	322	0	0	2	1	15	1	0	0	0	0	0	0	0	1	9	8	3	0	0	0	1	0	0	1	1	1	632	0	6	638	C
5	243												+																	0	0	0	0	
6	244																													0	0	0	. 0	
7.	245											-																		0	0	0	0	
8	246																		- 2											0	0	0	0	0
9	247	8																												0	0	0	0	
10	248													-								1								0	0	0	0	
11	249																		24					-						0	0	0	0	
12	250							I																						0	0	0	0	-
13	251									14																				0	0	0	0	
14	252																		-4											0	0	0	0	2
Т	otal	918	1271	5	0	4	2	47	7	0	0	0	1	0	3	1	4	17	19	4	2	0	1	1	0	0	1	1	3	2312	0	26	2338	
pre	lp to evious ound	78453	69497	286	80	43	68	3974	124	16	74	131	45	55	89	211	357	730	375	85	35	18	33	17	22	22	109	44	90	155083		1097	156180	
Gran	nd Total	79371	70768	291	80	47	70	4021	131	16	74	131	46	55	92	212	361	747	394	89	37	18	34	18	22	22	110	45	93	157395	0	1123	158518	0

Returning Officer, 8 Vellore Parliamentary Constituency and District Collector, Vellore-9

48 Ambur Assembly Segment